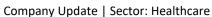
Buy



Granules India



BSE SENSEX S&P CNX 82,963 25,389

Stock Info

Bloomberg

Equity Shares (m)

M.Cap.(INRb)/(USDb)

52-Week Range (INR)

1, 6, 12 Rel. Per (%)

12M Avg Val (INR M)

Financials Snapshot (INR b)

Free float (%)

GRANULES

GRAN IN

136.9 / 1.6

725 / 306

-22/18/57

242

868

61.1

CMP: INR565 TP: INR680(+20%)

Gagillapur site under a cloud
USFDA classification is vital for new approvals

- Granules India (GRAN) was issued a Form 483 with six observations for its
 Gagillapur site after a recent USFDA inspection.
- The observations are related to cleaning/maintenance, inadequate root-cause analysis, document management, procedures for in-process controls and air purification units.
- GRAN is expected to implement remediation measures to address the issues. We await the classification of inspection from USFDA to understand the sustainability of compliance with regulatory guidelines.
- Currently, there is no major product pending for approval and is built into estimates from this site. We await clarity on the impact of remediation measures on the ongoing business.
- We expect a 36% earnings CAGR over FY24-26. We value GRAN at 18x 12M forward earnings to arrive at a TP of INR680. We reiterate our BUY rating on the stock.

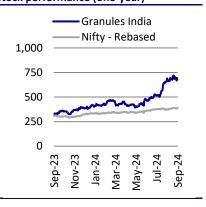
FY24	FY25E	FY26E
45.1	49.6	56.9
8.8	10.8	13.0
4.2	5.8	7.7
14.9	17.3	18.9
17.4	24.0	31.9
-19.5	38.5	32.5
133.1	155.7	186.4
0.4	0.3	0.3
13.9	16.6	18.6
11.7	13.8	15.5
7.0	4.9	3.7
32.6	23.5	17.7
20.0	16.1	13.1
0.2	0.2	0.2
0.4	1.2	2.5
3.9	3.5	3.0
	45.1 8.8 4.2 14.9 17.4 -19.5 133.1 0.4 13.9 11.7 7.0 32.6 20.0 0.2 0.4	8.8 10.8 4.2 5.8 14.9 17.3 17.4 24.0 -19.5 38.5 133.1 155.7 0.4 0.3 13.9 16.6 11.7 13.8 7.0 4.9 32.6 23.5 20.0 16.1 0.2 0.2 0.4 1.2

Shareholding pattern (%)

As On	Jun-24	Mar-24	Jun-23
Promoter	38.9	42.0	42.0
DII	14.1	10.7	6.7
FII	20.4	19.6	21.4
Others	26.6	27.8	30.0

FII Includes depository receipts

Stock performance (one-year)



Form 483 details

- Out of the six observations highlighted by USFDA, one is related to equipment and utensils not being appropriately cleaned.
- Certain air-purification filters and non-dedicated equipment are mentioned.
- The inspector cited certain examples about samples pre- and post-batch manufacturing and subsequent analysis.
- In another observation, the inspector has highlighted that investigations pertaining to out-of-specification (OOS) and out-of-trend (OOT) are not thorough. In this section, there is one repeat observation.
- One observation highlights the lack of oversight on control and document management.
- Another observation is related to quality checks during the production process.
- There is an observation with respect to in-process controls to be conducted on certain samples of in-process materials of each batch.
- Further, Form 483 highlighted concerns related to filters, air handling units, equipment cleaning skids and ducts.

Sound compliance track record till date

- Till date, GRAN has gone through 24 USFDA inspections since 2009. Out of 24 inspections, Gagillapur (Medchal-Malkhajgiri) has been inspected six times.
- With a sound regulatory track record, the company received either Voluntary Action Indicated (VAI) or No Action Indicated (NAI) classifications in these inspection.
- The Gagillapur site has 24k TPA of PFI and 21.6b PA of formulation capacity, which is higher than the combined capacity of Parawada, Chantilly, and Jeedimetla.
- The management is working to address and resolve the issues raised by USFDA within the stipulated time.

Tushar Manudhane - Research Analyst (Tushar.Manudhane@MotilalOswal.com)

Valuation and view

GRAN has recorded a healthy 10% earnings CAGR over FY19-24. Given that GRAN is focusing on building a niche pipeline in the oncology space, largevolume products, innovative tech-based products and backward integration, we estimate a 36% earnings CAGR over FY24-26. However, the regulatory inspection at Gagillapur will be a near-term hurdle for growth in US markets, and GRAN is working on implementing remediation measures in this plant.

We value GRAN at 18x 12M forward earnings to arrive at a TP of INR680. Reiterate BUY on the stock.

Exhibit 1: Granules USFDA inspection history

Sr No	Site	Inspection end date	Classification
1	Medchal-Malkhajgiri	Sep-24	Form 483 with 6 observation
2	Parawada Mandal	Apr-24	NAI
3	Chantilly	Dec-23	VAI
4	Chantilly	Aug-23	NAI
5	Visakhapatnam	Jun-23	NAI
6	Secunderabad	Jun-23	NAI
7	Manassas	Mar-23	NAI
8	Chantilly	Jul-22	VAI
9	Medchal-Malkhajgiri	Feb-20	VAI
10	Medchal-Malkhajgiri	Mar-18	NAI
11	Medchal-Malkhajgiri	Oct-16	NAI
12	Medchal-Malkhajgiri	Mar-15	NAI
13	Medchal-Malkhajgiri	Sep-12	VAI
14	Medchal-Malkhajgiri	Nov-09	NAI

VAI: Voluntary Action Indicated, NAI: No Action Indicated

Source: MOFSL, Company, USFDA



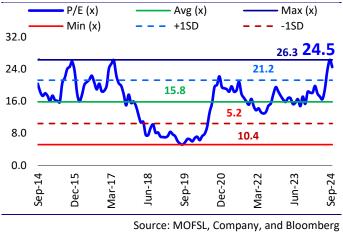
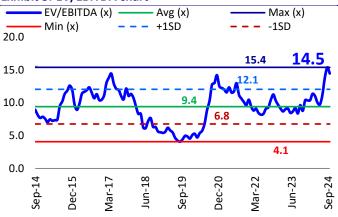


Exhibit 3: EV/EBITDA chart

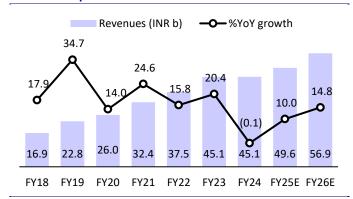


Source: MOFSL, Company, and Bloomberg

2 12 September 2024

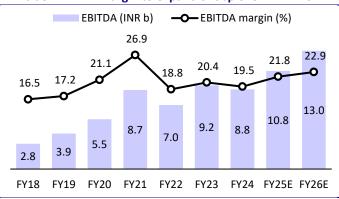
Story in charts

Exhibit 4: Expect revenue CAGR of 12.3% over FY24-26



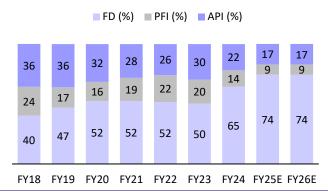
Source: MOFSL, Company

Exhibit 5: EBITDA margin to expand 340bp over FY24-26



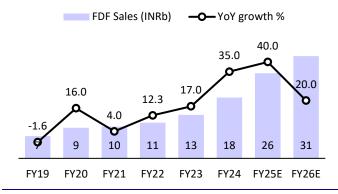
Source: MOFSL, Company

Exhibit 6: Formulations' contribution to remain the highest



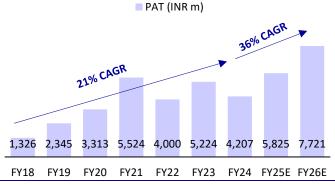
Source: MOFSL, Company

Exhibit 7: FDF sales to clock 30% CAGR over FY24-26



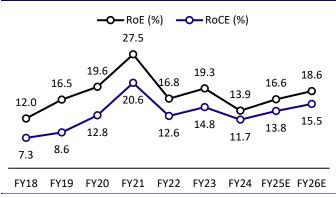
Source: MOFSL, Company

Exhibit 8: PAT to exhibit 36% CAGR over FY24-26



Source: MOFSL, Company

Exhibit 9: Return ratios rising steadily over FY24-26



Source: MOFSL, Company

INRm

Financials and valuations

Consolidated - Income Statement

Consolidated - Income Statement							IINKM
Y/E March	FY20	FY21	FY22	FY23	FY24	FY25E	FY26E
Total Income from Operations	25,986	32,375	37,477	45,119	45,063	49,554	56,878
Change (%)	14.0	24.6	15.8	20.4	-0.1	10.0	14.8
Total Expenditure	20,513	23,665	30,427	35,901	36,293	38,751	43,853
% of Sales	78.9	73.1	81.2	79.6	80.5	78.2	77.1
EBITDA	5,473	8,710	7,050	9,218	8,770	10,803	13,025
Margin (%)	21.1	26.9	18.8	20.4	19.5	21.8	22.9
Depreciation	1,370	1,515	1,586	1,845	2,073	2,224	2,286
EBIT	4,104	7,195	5,464	7,373	6,697	8,579	10,739
Int. and Finance Charges	270	263	232	559	1,058	1,020	741
Other Income	366	152	176	138	44	48	56
PBT bef. EO Exp.	4,199	7,085	5,407	6,952	5,683	7,607	10,053
EO Items	57	-40	173	-80	-211	0	0
PBT after EO Exp.	4,257	7,045	5,580	6,872	5,472	7,607	10,053
Current Tax	1,257	1,954	1,382	1,772	1,652	1,842	2,332
Deferred Tax	-100	-405	70	-66	-233	-60	0
Tax Rate (%)	27.2	22.0	26.0	24.8	25.9	23.4	23.2
Add: Associate income	255	0	0	0	0	0	0
Reported PAT	3,354	5,496	4,128	5,166	4,052	5,825	7,721
Adjusted PAT	3,313	5,524	4,000	5,224	4,207	5,825	7,721
Change (%)	41.3	66.8	-27.6	30.6	-19.5	38.5	32.5
Margin (%)	12.6	17.0	10.6	11.5	9.3	11.7	13.6
Consolidated - Balance Sheet Y/E March	FY20	FY21	FY22	FY23	FY24	FY25E	INRm FY26E
Equity Share Capital	254	248	248	242	242	242	242
Total Reserves	18,183	21,485	25,617		32,013		
Net Worth	18,437	21,465 21,733	25,865	28,107 28,349	32,013 32,255	37,495 37,737	44,932 45,174
Minority Interest	0	0	23,803	20,349	0	0	43,174
Deferred Liabilities	482	11	139	77	231	231	231
Total Loans	7,932	7,504	10,928	11,362	13,151	12,355	11,559
Capital Employed	26,851	29,248	36,938	39,788	45,637	50,323	56,964
Gross Block	21,442	22,220	25,355	30,897	34,817	39,317	43,817
Less: Accum. Deprn.	6,842	8,357	9,943	11,788	13,861	16,085	18,372
Net Fixed Assets	14,600	13,863	15,412	19,109	20,956	23,232	25,446
Capital WIP	1,481	1,848	3,562	2,394	2,717	4,955	5,688
Total Investments	193	190	197	361	382	382	382
Curr. Assets, Loans&Adv.	15,957	21,226	25,945	27,168	30,783	31,451	36,588
Inventory	4,384	7,822	9,786	11,494	13,005	12,209	12,615
Account Receivables	6,620	7,654	9,250	9,485	9,858	10,997	12,622
Cash and Bank Balance	2,839	2,710	4,095	3,128	3,864	3,784	6,231
Loans and Advances	2,113	3,040	2,815	3,060	4,056	4,460	5,119
Curr. Liability & Prov.	5,432	7,887	8,191	9,258	9,573	10,069	11,511
Account Payables	3,569	5,410	6,386	7,821	7,495	7,963	9,131
Other Current Liabilities	1,589	2,160	1,294	998	1,580	1,738	1,995
Provisions	275	317	511	439	497	369	386
Net Current Assets	10,525	13,340	17,753	17,910	21,211	21,382	25,077
Appl. of Funds	26,852	29,248	36,938	39,788	45,637	50,323	56,964
F. MOESI Estimates	20,032	_5,_40	20,330	55,760	.5,057	30,323	30,304

E: MOFSL Estimates

12 September 2024 4

Financials and valuations

Ratios							
Y/E March	FY20	FY21	FY22	FY23	FY24	FY25E	FY26E
EPS	13.7	22.8	16.5	21.6	17.4	24.0	31.9
Cash EPS	18.4	28.4	22.5	29.2	25.9	33.2	41.3
BV/Share	72.5	87.7	104.3	117.1	133.1	155.7	186.4
DPS	1.0	1.0	1.0	1.0	1.0	1.0	1.0
Payout (%)	8.9	5.3	7.0	5.5	7.0	4.9	3.7
Valuation (x)							
P/E	41.3	24.8	34.2	26.2	32.6	23.5	17.7
Cash P/E	30.7	19.9	25.1	19.3	21.8	17.0	13.7
P/BV	7.8	6.4	5.4	4.8	4.2	3.6	3.0
EV/Sales	6.6	5.3	4.6	3.9	3.9	3.5	3.0
EV/EBITDA	31.2	19.6	24.5	18.9	20.0	16.1	13.1
Dividend Yield (%)	0.2	0.2	0.2	0.2	0.2	0.2	0.2
Return Ratios (%)							
RoE	19.6	27.5	16.8	19.3	13.9	16.6	18.6
RoCE	12.8	20.6	12.6	14.8	11.7	13.8	15.5
RoIC	14.4	24.0	15.1	17.6	13.7	16.4	19.2
Working Capital Ratios							
Asset Turnover (x)	1.0	1.1	1.0	1.1	1.0	1.0	1.0
Inventory (Days)	58	69	86	86	99	93	80
Debtor (Days)	94	80	82	76	78	77	76
Creditor (Days)	61	69	71	72	77	73	71
Leverage Ratio (x)							
Current Ratio	2.9	2.7	3.2	2.9	3.2	3.1	3.2
Interest Cover Ratio	15	27	24	13	6	8	14
Debt/Equity	0.4	0.3	0.4	0.4	0.4	0.3	0.3
Consolidated - Cash Flow Statement							INRm
Y/E March	FY20	FY21	FY22	FY23	FY24	FY25E	FY26E
OP/(Loss) before Tax	4,256	7,044	5,580	6,952	5,472	7,607	10,053
Depreciation	1,370	1,515	1,586	1,845	2,073	2,224	2,286
Interest & Finance Charges	207	139	232	559	1,058	972	686
Direct Taxes Paid	-1,191	-1,914	-1,450	-1,758	-1,903	-1,842	-2,332
(Inc)/Dec in WC	128	-2,749	-2,572	-103	-2,463	-250	-1,248
CF from Operations	4,769	4,034	3,376	7,495	4,238	8,711	9,445
Others	-7	291	-56	-27	156	0	0
CF from Operating incl EO	4,762	4,325	3,321	7,467	4,394	8,711	9,445
(inc)/dec in FA	-1,843	-2,710	-3,967	-4,107	-3,788	-6,738	-5,232
(Pur)/Sale of Investments	0	-2	0	2,035	159	0	0
Others	237	-59	166	158	28	48	56
CF from Investments	-1,606	-2,771	-3,801	-1,914	-3,602	-6,690	-5,177
Issue of Shares	0	41	37	-3,084	32	0	0
(Inc)/Dec in Debt	-1,534	-719	2,530	-600	1,435	-796	-796
Interest Paid	-266	-263	-242	-533	-1,027	-1,020	-741
Dividend Paid	-307	-247	-372	-186	-363	-284	-284
CF from Fin. Activity	-2,129	-2,993	1,900	-4,403	77	-2,100	-1,821
Inc/Dec of Cash	1,027	-1,440	1,419	1,151	869	-79	2,447
Opening Balance	890	2,839	2,711	4,095	3,128	3,863	3,784
FX	921	1,312	-35	-2,118	-134	0	0
Closing Balance	2,839	2,711	4,095	3,128	3,863	3,784	6,231
E: MOESI Estimatos			•	• -	•		•

E: MOFSL Estimates

Investment in securities market are subject to market risks. Read all the related documents carefully before investing

NOTES

Explanation of Investment Rating				
Investment Rating	Expected return (over 12-month)			
BUY	>=15%			
SELL	<-10%			
NEUTRAL	< - 10 % to 15%			
UNDER REVIEW	Rating may undergo a change			
NOT RATED	We have forward looking estimates for the stock but we refrain from assigning recommendation			

*In case the recommendation given by the Research Analyst is inconsistent with the investment rating legend for a continuous period of 30 days, the Research Analyst shall be within following 30 days take appropriate measures to make the recommendation consistent with the investment rating legend. Disclosures

The following Disclosures are being made in compliance with the SEBI Research Analyst Regulations 2014 (herein after referred to as the Regulations).

Motilal Oswal Financial Services Ltd. (MOFSL) is a SEBI Registered Research Analyst having registration no. INH000000412. MOFSL, the Research Entity (RE) as defined in the Regulations, is engaged in the business of providing Stock broking services, Depository participant services & distribution of various financial products. MOFSL is a listed public company, the details in respect of which are available on www.motilaloswal.com. MOFSL (erstwhile Motilal Oswal Securities Limited - MOSL) is registered with the Securities & Exchange Board of India (SEBI) and is a registered Trading Member with National Stock Exchange of India Ltd. (NSE) and Bombay Stock Exchange Limited (BSE), Multi Commodity Exchange of India Limited (MCX) and National Commodity & Derivatives Exchange Limited (NCDEX) for its stock broking activities & is Depository participant with Central Depository Services Limited (CDSL) National Securities Depository Limited (NSDL), NERL, COMRIS and CCRL and is member of Association of Mutual Funds of India (AMFI) for distribution of financial products and Insurance Regulatory & Development Authority of India (IRDA) as Corporate Agent for insurance products. Details of associate entities of Motifal Oswal Financial Services Limited are available on the website at http://onlinereports.motilaloswal.com/Dormant/documents/List%20of%20Associate%20companies.pdf
MOFSL and its associate company(ies), their directors and Research Analyst and their relatives may; (a) from time to time, have a long or short position in, act as principal in, and buy or sell the securities or

derivatives thereof of companies mentioned herein. (b) be engaged in any other transaction involving such securities and earn brokerage or other compensation or act as a market maker in the financial instruments of the company(ies) discussed herein or act as an advisor or lender/borrower to such company(ies) or may have any other potential conflict of interests with respect to any recommendation and other related information and opinions.; however the same shall have no bearing whatsoever on the specific recommendations made by the analyst(s), as the recommendations made by the analyst(s) are completely independent of the views of the associates of MOFSL even though there might exist an inherent conflict of interest in some of the stocks mentioned in the research report.

MOFSL and / or its affiliates do and seek to do business including investment banking with companies covered in its research reports. As a result, the recipients of this report should be aware that MOFSL may have a potential conflict of interest that may affect the objectivity of this report. Compensation of Research Analysts is not based on any specific merchant banking, investment banking or brokerage service transactions. Details of pending Enquiry Proc https://galaxy.motilaloswal.com/ResearchAnalyst/PublishViewLitigation.aspx Enquiry Proceedings of Motilal Oswal Financial Services Limited available are

A graph of daily closing prices of securities is available at www.nseindia.com, www.bseindia.com. Research Analyst views on Subject Company may vary based on Fundamental research and Technical Research. Proprietary trading desk of MOFSL or its associates maintains arm's length distance with Research Team as all the activities are segregated from MOFSL research activity and therefore it can have an independent view with regards to Subject Company for which Research Team have expressed their views.

Regional Disclosures (outside India)

This report is not directed or intended for distribution to or use by any person or entity resident in a state, country or any jurisdiction, where such distribution, publication, availability or use would be contrary to law, regulation or which would subject MOFSL & its group companies to registration or licensing requirements within such jurisdictions.

For Hong Kong:

This report is distributed in Hong Kong by Motilal Oswal capital Markets (Hong Kong) Private Limited, a licensed corporation (CE AYY-301) licensed and regulated by the Hong Kong Securities and Futures Commission (SFC) pursuant to the Securities and Futures Ordinance (Chapter 571 of the Laws of Hong Kong) "SFO". As per SEBI (Research Analyst Regulations) 2014 Motilal Oswal Securities (SEBI Reg. No. INH00000412) has an agreement with Motilal Oswal capital Markets (Hong Kong) Private Limited for distribution of research report in Hong Kong. This report is intended for distribution only to "Professional Investors" as defined in Part I of Schedule 1 to SFO. Any investment or investment activity to which this document relates is only available to professional investor and will be engaged only with professional investors." Nothing here is an offer or solicitation of these securities, products and services in any jurisdiction where their offer or sale is not qualified or exempt from registration. The Indian Analyst(s) who compile this report is/are not located in Hong Kong & are not conducting Research Analysis in Hong Kong.

For U.S.

Motilal Oswal Financial Services Limited (MOFSL) is not a registered broker - dealer under the U.S. Securities Exchange Act of 1934, as amended (the "1934 act") and under applicable state laws in the United States. In addition MOFSL is not a registered investment adviser under the U.S. Investment Advisers Act of 1940, as amended (the "Advisers Act" and together with the 1934 Act, the "Acts), and under applicable state laws in the United States. Accordingly, in the absence of specific exemption under the Acts, any brokerage and investment services provided by MOFSL, including the products and services described herein are not available to or intended for U.S. persons. This report is intended for distribution only to "Major Institutional Investors" as defined by Rule 15a-6(b)(4) of the Exchange Act and interpretations thereof by SEC (henceforth referred to as "major institutional investors"). This document must not be acted on or relied on by persons who are not major institutional investors. Any investment or investment activity to which this document relates is only available to major institutional investors and will be engaged in only with major institutional investors. In reliance on the exemption from registration provided by Rule 15a-6 of the U.S. Securities Exchange Act of 1934, as amended (the "Exchange Act") and interpretations thereof by the U.S. Securities and Exchange Commission ("SEC") in order to conduct business with Institutional Investors based in the U.S., MOFSL has entered into a chaperoning agreement with a U.S. registered broker-dealer, Motilal Oswal Securities International Private Limited. ("MOSIPL"). Any business interaction pursuant to this report will have to be executed within the provisions of this chaperoning agreement.

The Research Analysts contributing to the report may not be registered /qualified as research analyst with FINRA. Such research analyst may not be associated persons of the U.S. registered broker-dealer, MOSIPL, and therefore, may not be subject to NASD rule 2711 and NYSE Rule 472 restrictions on communication with a subject company, public appearances and trading securities held by a research analyst account.

For Singapore

In Singapore, this report is being distributed by Motilal Oswal Capital Markets (Singapore) Pte. Ltd. ("MOCMSPL") (UEN 201129401Z), which is a holder of a capital markets services license and an exempt financial adviser in Singapore. This report is distributed solely to persons who (a) qualify as "institutional investors" as defined in section 4A(1)(c) of the Securities and Futures Act of Singapore ("SFA") or (b) are considered "accredited investors" as defined in section 2(1) of the Financial Advisers Regulations of Singapore read with section 4A(1)(a) of the SFA. Accordingly, if a recipient is neither an "institutional investor" nor an "accredited investor", they must immediately discontinue any use of this Report and inform MOCMSPL

In respect of any matter arising from or in connection with the research you could contact the following representatives of MOCMSPL. In case of grievances for any of the services rendered by MOCMSPL write to grievances@motilaloswal.com.

Nainesh Rajani Email: nainesh.rajani@motilaloswal.com

Contact: (+65) 8328 0276

- MOFSL, Research Analyst and/or his relatives does not have financial interest in the subject company, as they do not have equity holdings in the subject company.
- MOFSL, Research Analyst and/or his relatives do not have actual/beneficial ownership of 1% or more securities in the subject company
- MOFSL, Research Analyst and/or his relatives have not received compensation/other benefits from the subject company in the past 12 months
- MOFSL, Research Analyst and/or his relatives do not have material conflict of interest in the subject company at the time of publication of research report
- Research Analyst has not served as director/officer/employee in the subject company
- MOFSL has not acted as a manager or co-manager of public offering of securities of the subject company in past 12 months
- MOFSL has not received compensation for investment banking/merchant banking/brokerage services from the subject company in the past 12 months
- MOFSL has not received compensation for other than investment banking/merchant banking/brokerage services from the subject company in the past 12 months
- MOFSL has not received any compensation or other benefits from third party in connection with the research report
- MOFSL has not engaged in market making activity for the subject company

The associates of MOFSL may have:

- financial interest in the subject company
- actual/beneficial ownership of 1% or more securities in the subject company at the end of the month immediately preceding the date of publication of the Research Report or date of the public
- received compensation/other benefits from the subject company in the past 12 months
- any other potential conflict of interests with respect to any recommendation and other related information and opinions.; however the same shall have no bearing whatsoever on the specific recommendations made by the analyst(s), as the recommendations made by the analyst(s) are completely independent of the views of the associates of MOFSL even though there might exist an inherent conflict of interest in some of the stocks mentioned in the research report.
- acted as a manager or co-manager of public offering of securities of the subject company in past 12 months

12 September 2024

- be engaged in any other transaction involving such securities and earn brokerage or other compensation or act as a market maker in the financial instruments of the company(ies) discussed herein or act as an advisor or lender/borrower to such company(ies)

- received compensation from the subject company in the past 12 months for investment banking / merchant banking / brokerage services or from other than said services.

- Served subject company as its clients during twelve months preceding the date of distribution of the research report.

The associates of MOFSL has not received any compensation or other benefits from third party in connection with the research report

Above disclosures include beneficial holdings lying in demat account of MOFSL which are opened for proprietary investments only. While calculating beneficial holdings, It does not consider demat accounts which are opened in name of MOFSL for other purposes (i.e holding client securities, collaterals, error trades etc.). MOFSL also earns DP income from clients which are not considered in above disclosures.

Analyst Certification

The views expressed in this research report accurately reflect the personal views of the analyst(s) about the subject securities or issues, and no part of the compensation of the research analyst(s) was, is, or will be directly or indirectly related to the specific recommendations and views expressed by research analyst(s) in this report.

Terms & Conditions:

This report has been prepared by MOFSL and is meant for sole use by the recipient and not for circulation. The report and information contained herein is strictly confidential and may not be altered in any way, transmitted to, copied or distributed, in part or in whole, to any other person or to the media or reproduced in any form, without prior written consent of MOFSL. The report is based on the facts, figures and information that are considered true, correct, reliable and accurate. The intent of this report is not recommendatory in nature. The information is obtained from publicly available media or other sources believed to be reliable. Such information has not been independently verified and no guaranty, representation of warranty, express or implied, is made as to its accuracy, completeness or correctness. All such information and opinions are subject to change without notice. The report is prepared solely for informational purpose and does not constitute an offer document or solicitation of offer to buy or sell or subscribe for securities or other financial instruments for the clients. Though disseminated to all the customers simultaneously, not all customers may receive this report at the same time. MOFSL will not treat recipients as customers by virtue of their receiving this report.

Disclaimer:

The report and information contained herein is strictly confidential and meant solely for the selected recipient and may not be altered in any way, transmitted to, copied or distributed, in part or in whole, to any other person or to the media or reproduced in any form, without prior written consent. This report and information herein is solely for informational purpose and may not be used or considered as an offer document or solicitation of offer to buy or sell or subscribe for securities or other financial instruments. Nothing in this report constitutes investment, legal, accounting and tax advice or a representation that any investment or strategy is suitable or appropriate to your specific circumstances. The securities discussed and opinions expressed in this report may not be suitable for all investors, who must make their own investment decisions, based on their own investment objectives, financial positions and needs of specific recipient. This may not be taken in substitution for the exercise of independent judgment by any recipient. Each recipient of this document should make such investigations as it deems necessary to arrive at an independent evaluation of an investment in the securities of companies referred to in this document (including the merits and risks involved), and should consult its own advisors to determine the merits and risks of such an investment. The investment discussed or views expressed may not be suitable for all investors. Certain transactions -including those involving futures, options, another derivative products as well as non-investment grade securities - involve substantial risk and are not suitable for all investors. No representation or warranty, express or implied, is made as to the accuracy, completeness or fairness of the information and opinions contained in this document. The Disclosures of Interest Statement incorporated in this document is provided solely to enhance the transparency and should not be treated as endorsement of the views expressed in the report. This information is subject to change without any prior notice. The Company reserves the right to make modifications and alternations to this statement as may be required from time to time without any prior approval. MOFSL, its associates, their directors and the employees may from time to time, effect or have effected an own account transaction in, or deal as principal or agent in or for the securities mentioned in this document. They may perform or seek to perform investment banking or other services for, or solicit investment banking or other business from, any company referred to in this report. Each of these entities functions as a separate, distinct and independent of each other. The recipient should take this into account before interpreting the document. This report has been prepared on the basis of information that is already available in publicly accessible media or developed through analysis of MOFSL. The views expressed are those of the analyst, and the Company may or may not subscribe to all the views expressed therein. This document is being supplied to you solely for your information and may not be reproduced, redistributed or passed on, directly or indirectly, to any other person or published, copied, in whole or in part, for any purpose. This report is not directed or intended for distribution to, or use by, any person or entity who is a citizen or resident of or located in any locality, state, country or other jurisdiction, where such distribution, publication, availability or use would be contrary to law, regulation or which would subject MOFSL to any registration or licensing requirement within such jurisdiction. The securities described herein may or may not be eligible for sale in all jurisdictions or to certain category of investors. Persons in whose possession this document may come are required to inform themselves of and to observe such restriction. Neither the Firm, not its directors, employees, agents or representatives shall be liable for any damages whether direct or indirect, incidental, special or consequential including lost revenue or lost profits that may arise from or in connection with the use of the information. The person accessing this information specifically agrees to exempt MOFSL or any of its affiliates or employees from, any and all responsibility/liability arising from such misuse and agrees not to hold MOFSL or any of its affiliates or employees responsible for any such misuse and further agrees to hold MOFSL or any of its affiliates or employees free and harmless from all losses, costs, damages, expenses that may be suffered by the person accessing this information due to any errors and delays.

This report is meant for the clients of Motilal Oswal only.

Investment in securities market are subject to market risks. Read all the related documents carefully before investing.

Registration granted by SEBI and certification from NISM in no way guarantee performance of the intermediary or provide any assurance of returns to investors.

Registered Office Address: Motilal Oswal Tower, Rahimtullah Sayani Road, Opposite Parel ST Depot, Prabhadevi, Mumbai-400025; Tel No.: 022 - 71934200 / 71934263; www.motilaloswal.com.

Registered Office Address: Motilal Oswal Tower, Rahimtullah Sayani Road, Opposite Parel ST Depot, Prabhadevi, Mumbai-400025; Tel No.: 022 - 71934200 / 71934263; www.motilaloswal.com. Correspondence Address: Palm Spring Centre, 2nd Floor, Palm Court Complex, New Link Road, Malad (West), Mumbai- 400 064. Tel No: 022 71881000. Details of Compliance Officer: Neeraj Aganwal, Email Id: na@motilaloswal.com, Contact No::022-40548085.

Grievance Redressal Cell:

Contact Person	Contact No.	Email ID
Ms. Hemangi Date	022 40548000 / 022 67490600	query@motilaloswal.com
Ms. Kumud Upadhyay	022 40548082	servicehead@motilaloswal.com
Mr. Ajay Menon	022 40548083	am@motilaloswal.com

Registration details of group entities.: Motilal Oswal Financial Services Ltd. (MOFSL): INZ000158836 (BSE/NSE/MCX/NCDEX); CDSL and NSDL: IN-DP-16-2015; Research Analyst: INH000000412 . AMFI: ARN .: 146822. IRDA Corporate Agent – CA0579. Motilal Oswal Financial Services Ltd. is a distributor of Mutual Funds, PMS, Fixed Deposit, Insurance, Bond, NCDs and IPO products.

Customer having any query/feedback/ clarification may write to query@motilaloswal.com. In case of grievances for any of the services rendered by Motilal Oswal Financial Services Limited (MOFSL) write to grievances@motilaloswal.com, for DP to dpgrievances@motilaloswal.com.